


HYUNDAI MATERIAL HANDLING

CLASS III

- Pallet Truck
- Electric Stacker
- Tow Tractor
- · Low-level Order Picker

HYUNDAI



A SOLUTION FOR MAXIMIZING THE VERSATILITY OF THE WAREHOUSE

Efficient horizontal movement is a crucial factor in warehouse management.

The Hyundai class ||| electric pallet series facilitates logistics movement more easily and quickly through efficient horizontal movement.

Based on powerful and excellent AC motors and curtis controller, this series offers various models and options suitable for almost all horizontal handling situations, from short shuttles to long distances.

Contents

Pallet Electri Tow Tr Low-le

Truck	04
ic Stacker	22
ractor	42
evel Order Picker	46

Pallet Trucks Family

Smart and Ergonomic Tillers

Back

Back

The Edge series trucks are configured with control tillers adopted to meet with application needs based on trucks designated performance.





RFID card access is standard for 20EP-XB optional for all other models

Battery discharge indicator Operating hour counter On-board diagnostics via error codes

Turtle speed button

LEDs for battery charge level

and fault code indication

Removable key switch for

access control

Turtle speed button

STATE.

Smart pin code access

RFID card provides faster access to equipment and ideal for applications when one truck needs to be used by different operators.



Pallet Truck







The tiller bar is supported by the air spring which helps to return the tiller to its vertical position without strike in the end point.

For increase of operation comfort and safety the trucks are equipped with speed reduction function in turns. (Optional for 12EP-XB and 15EP-XB, standard for other trucks)

The value of speed reduction is adjustable according to customers' preferences.

Smart & Replaceable Batteries for Pallet Trucks

The ***xxEP-XB trucks** are equipped with maintenance-free Li-ion batteries, optional capacities for various applications are available, with its fast charging and opportu-nity charging features (charge whenever you want and as long as time allows) the operation time can be extended significantly.

All pallet trucks batteries are located in battery compartments securely, any possibility of movement is excluded, therefore the reliability of power supply is ensured.

*: xx=Capacity

Light weight of the battery(max. 8kg) and the easiest way of fast battery replacement allows even a female operator to double the working time within seconds. The light weight of the batteries can be achieved through use of Li-ion battery type with high ratio of energy density to its self-weight.





Optional different battery

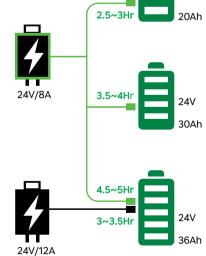
for various applications

capacities from 20Ah to 36Ah

All Li-ion batteries are equipped with on-board Battery Management System (BMS), which provides mandatory control of all important parameters of the battery during charging and Operation. With this control, the safety of Li-ion battery during the whole life-cycle is guaranteed. The Li-ion batteries are certified according to international safety transportation(by sea and by air) and operation standards. The BMS communicates with control system of the truck via CAN, the support of the CAN protocols allows to monitor the condition of the battery and make its diagnosis with help of special software which is available for our partners.







24V



Manage your working time with selection of batteries and chargers



Socket on battery case for easy battery charging without necessity to take the battery out.

battery compartment is fast and easy thanks to specially designed battery guiding system.

The ***xxEP-XB** trucks remains unpowered while charger is connected with the battery charging socket even if the charger is disconnected from the power outlet, therefore, the safety is ensured and the possibility to damage the charger is excluded.

* : xx=Capacity



Excellent working time






The positioning of the battery inside the



Battery cases for pallet trucks are made out of ABS PC material with 15% of glass fiber.

Pallet Truck

Gradeability Performance & Robustness



The 12/15/20EP-XB series trucks have great performance on ramps even when they are fully loaded regardless their economic position-ing, each truck based on its performance level can climb on sufficient level of ramp, therefore, every customer can select the truck with consideration of particular working environment.

Model	12EP-XB	15EP-XB	20EP-XB
Max. grade ability laden	4%	6%	7%
Max. grade ability unladen	16%	16%	16%

The frame of truck is surrounded by stamped steel elements making the truck looking different and also ensuring the protection of components for 12EP-XB and 15EP-XB.




Forks of the truck with shape for easy entrance and exit from pallets for 15EP-XB and 20EP-XB Full length double sided C-shape reinforcements of forks significantly increase strength and rigidity of frame.



Strong steel apron protects the operator's feet during work and secures the truck's components from collisions with objects.







Maintenance Friendly

Drive motor with intelligent Curtis control



For the pallet trucks there are no hoses or pipes used in the hydraulic lifting circuit which significantly improves reliability and reduces the amount of potential problems related to leakages through connectors or their seals.

The trucks are equipped with Curtis controllers, CAN-bus technology makes the diagnostic and troubleshooting easier. The use of proved and certified components helps to ensure the conformity to international safety standards with all the supporting documents available as required by law.





Run(Wh)

- Capa	acity Ready 24.50V 0.00A	Min Volt OmV Avg Volt 0.0mV	Min Volt OmV Communication Normal
- Real Ratedcap <u>Discharge</u> Times	acity 60.0 Ah	Wh(Current) <u>Discharge cyc</u> Times	
- Othe	er ———		
Name	;	Value	Units
Cell Te	emp1	25.3	ĉ
Cell Te	emp1	25.1	C
SOC		45	1/255
Power	Temp	27.1	C
Envir	Temp	32.2	C
Cell Vo	olt Alarm	none	
Total	Volt Alarm	none	
Curre	nt Alarm	none	
Temp	Alarm	none	
Balan	ce Alarm	none	
Volt			
		Mala	Linte
Name	2	Value	Units
Cell		3,507 24.5	mV V
Total			
Curre	nu	0.0	A

Each battery can be diagnosed via CAN connection with help of special software tool, the software can provide information about the battery condition such as balance of cells, amount of charging/discharging cycles, current, energy consumption, temperature, charging/discharging parameters, voltage of every cell, faults and alarms, settings of timing for automatic turn off.

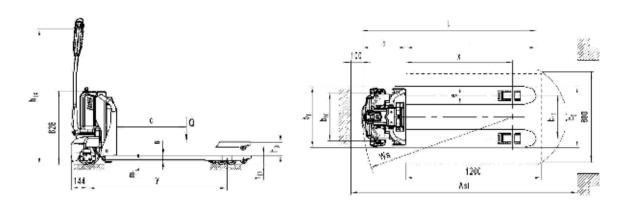
0

Wh

Standard configuration or options	

	12EP-XB	15EP-XB	20EP-XB
Standard battery	Li-ion 24V / 20Ah	Li-ion 24V / 20Ah	Li-ion 48V / 20Ah
Li-ion battery 24V / 20Ah	S	S	_
Li-ion battery 24V / 36Ah	0	0	_
Standard charger	24V / 8A	24V / 8A	48V / 9A
_i-ion charger 24V / 8Ah	0	0	_
i-ion charger 24V / 12Ah (CE only)	With 36Ah battery only	With 36Ah battery only	_
BMS	S	S	_
CAN-communication	S	S	S
Speed reduction at turning	0	0	S
/ertical drivr / Pin wheel	S	S	S
Fast battery replacement	S	S	S
Entry roller	S	S	S
Single fork rollers	S	S	S
Tandem fork rollers	0	0	0
Dn-board charger	-	-	_
Stability castors	0	0	S
High traction drive wheel tyre	0	0	_
Fork length 800 / 900 / 1,000mm	0	0	0
_oad backrest (42 / 48 / 60")	-	0	0
Pin code access with LCD display on tiller	0	S	S
RFID access	0	0	S
LED Indicators on tiller	S	-	_
	S = Standard	O = Optional	— = Not available





Type sheet for industrial truck acc. to VDI 2198

	ification	
1.2	Manufacturer`s type designation	
1.3	Drive	
1.4	Operator type	
1.5	Load capacity / rated load	Q (t)
1.6	Load centre distance	c (mm)
1.8	Load distance, centre of drive axle to fork	x (mm)
1.9	Wheelbase	y (mm)
Weig	hts	
2.1	Service weight	kg
2.2	Axle loading, laden front / rear	kg
2.3	Axle loading, unladen front / rear	kg
Whee	ls, Chassis	
3.1	Tires	
3.2	Tire size, front	øx w (mm)
3.3	Tire size, rear	øx w (mm)
3.4	Additional wheels (dimensions)	øx w (mm)
3.5	Wheels, number front / rear (x=driven wheels)	
3.6	Tread, front	b10 (mm)
3.7	Tread, rear	b11 (mm)
Basic	Dimemsions	
4.4	Lift	h3 (mm)
4.9	Height of tiller in drive position min. / max.	h14 (mm)
4.15	Height, lowered	h13 (mm)
4.19	Overall length	l1 (mm)
4.20	Length to face of forks	l2 (mm)
4.21	Overall width	b1 (mm)
4.22	Fork dimensions	s/e/l (mm)
4.25	Width across forks	b5 (mm)
4.32	Ground clearance, centre of wheelbase	m2 (mm)
4.34	Aisle width for pallets $800 \times 1,200$ lengthways (200mm safe distance)	Ast (mm)
4.35	Turning radius	Wa (mm)
Perfo	rmance Data	
5.1	Travel speed, laden / unladen	km/h
5.2	Lift speed, laden / unladen	m/s
5.3	Lowering speed, laden / unladen	m/s
5.8	Max. gradeability, laden / unladen	%
5.10	Service brake	
E-Mot	tor	
6.1	Drive motor rating S2 60min	kW
6.2	Lift motor rating at S3 10%	kW
6.3	Battery acc. to DIN 43531 / 35 / 36 A, B, C, no	
6.4	Battery voltage, nominal capacity K5	V / Ah
6.5	Battery weight	kg
6.6	Energy consumption acc. to VDI cycle	kWh/h
_	⁻ Details	,
8.1	Type of drive control	

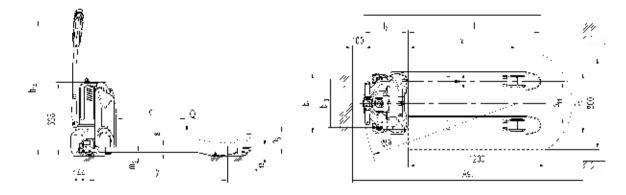
		12EP-XB	
		Battery	
		Pedestrian	
		1.2	
		600	
		942	
		1,185	
	124		129
3!	55 / 972		425 / 908
1	101/27		106 / 27
	,	1	,
		Polyurethane (PU)	
		ø 210×70	
	Ø	80×93 (ø 80×70)	
		ø-/80×30	
	1x/ 2(1	x/ 4) or 1x +2/ 2(1x +	-2/4)
		- / 430	
	380		525
		115	
		700 / 1,160	
		80	
		1,537	
		387	
	E 40	507	COE
	540	10 / 100 / 11/50	685
		48 / 160 / 1,150	
	540		685
		32	
		2,007	
		1,337	
		4.6/4.8	
		0.031/0.037	
		0.069 / 0.051	
		4 / 16	
		Electromagnetic	

0.65
0.50
N/A
24 / 20
4.4
0.14

DC speed control

<70

Pallet Truck



Type sheet for industrial truck acc. to VDI 2198 Identification

Ident	ification						
1.2	Manufacturer`s type designation		15EF	P-XB	20E	P-XB	
1.3	Drive			Bat	tery		
1.4	Operator type		Pedestrian				
1.5	Load capacity / rated load	Q (t)	1.5		2.0		
1.6	Load centre distance	c (mm)		6	00		
1.8	Load distance, centre of drive axle to fork	x (mm)	94	47	9	951	
1.9	Wheelbase	y (mm)	1,1	85	1,1	,189	
Veig	hts						
2.1	Service weight	kg	123	126	149	153	
2.2	Axle loading, laden front / rear	kg	623 / 1,000	626 / 1,000	621 / 1,528	625 / 1,528	
2.3	Axle loading, unladen front / rear	kg	96 / 27	99 / 27	115 / 34	119 / 34	
Vhe	els, Chassis						
3.1	Tires			Polyuret	hane (PU)		
3.2	Tire size, front	øx w (mm)		ø 210	D×70		
3.3	Tire size, rear	øx w (mm)		ø 80×93	(ø 80×70)		
3.4	Additional wheels (dimensions)	øx w (mm)		ø 80)×30		
3.5	Wheels, number front / rear (x=driven wheels)			1x/ 2(1x/ 4) or 1	x +2/ 2(1x +2/ 4)	
3.6	Tread, front	b10 (mm)		4	30		
3.7	Tread, rear	b11 (mm)	380	525	380	525	
asic	Dimemsions			!		-	
1.4	Lift	h3 (mm)		1	15		
1.9	Height of tiller in drive position min. / max.	h14 (mm)		700	/ 1,160		
.15	Height, lowered	h13 (mm)			30		
.19	Overall length	l1 (mm)	1,5	30	1.5	536	
.20	Length to face of forks	l2 (mm)		30		86	
.21	Overall width	b1 (mm)	540	685	540	685	
.22	Fork dimensions	s/e/l (mm)			0 / 1,150		
.25	Width across forks	b5 (mm)	540	685	540	685	
.32	Ground clearance, centre of wheelbase	m2 (mm)			33		
.34	Aisle width for pallets 800 × 1,200 lengthways (200mm safe distance)	Ast (mm)	20)00		006	
.35	Turning radius	Wa (mm)	-,- 1,3			336	
	prmance Data	ria (iiiii)	.,,.		.,-		
5.1	Travel speed, laden / unladen	km/h	4.6	/ 4.8	4.8	/ 5.2	
5.2	Lift speed, laden / unladen	m/s	0.020			/ 0.022	
5.3	Lowering speed, laden / unladen	m/s	0.05			/ 0.022	
5.8	Max. gradeability, laden / unladen	%		16		/ 16	
.10	Service brake	10			nagnetic	, 10	
-Mo				Election	nagnetie		
6.1	Drive motor rating S2 60min	kW	0	65	0	.75	
5.1 5.2	Lift motor rating at \$3 10%	kW				., s 1.8	
5.2 5.3	Battery acc. to DIN 43531 / 35 / 36 A, B, C, no	IN V V					
5.3 5.4	Battery voltage, nominal capacity K5	V / Ah	N/A 24 / 20 (24/30;24/36) 48 /		/ 20		
5.4 5.5	Battery weight	kg		.6	48 / 20 7.5		
5.5 5.6	Energy consumption acc. to VDI cycle	kWh/h	4 0.			.18	
_	r Details	KVVII/II	0.		0	.10	
_					d control		
8.1	Type of drive control				d control		
8.4	Sound level at driver's ear acc. to EN 12053	dB(A)	<70				

12

Pallet Truck

16EP-X/20EP-X/25EP-X

Electric pedestrian power pallet truck with capacities of 1,600/2,000/2,500kg

- Ergonomic, compact and safe long tiller design
- Reliable and strong chassis
- Powerful, maintenance free German AC power train
- Core components from top quality brands

INTRODUCTION

14

The 16/20/25EP-X series is the first choice for truck loading and unloading as well for universal transportation on short distances with capacities form 1,600kg up to 2,500kg. With the short chassis length (16EP-X) the truck is tailored to operate in confined areas. With it's high-quality and state of the art top-brand components and technologies, the truck competes with leading well-known brands in the market.




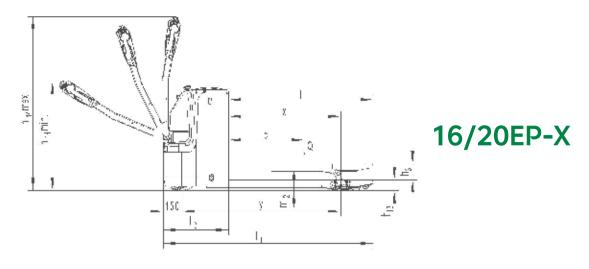
Top brand qualified components

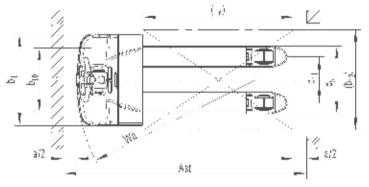
Using high quality core components:

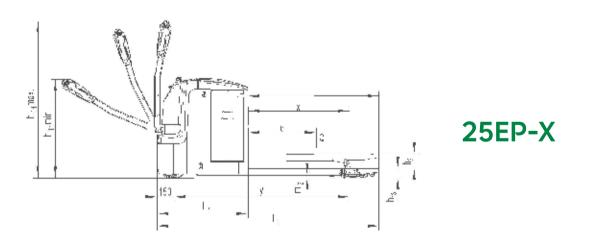
- Reliable multifunctional REMA tiller with ergonomic contactless rocker-switches
- Top quality schabmueller AC drive motor
- KORDEL gearbox
- Intorque brake
- Wicke drive wheel
- Curtis controller

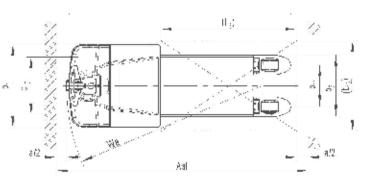
The parts used reduce high service costs and give you the performance and reliability which is required for the most demanding harsh loading and unloading operations.











	161 11				
_	ification				
1.2	Manufacturer`s type designation		16EP-X	20EP-X	25EP-X
1.3				Battery	
1.4	Operator type	0.45	1.0	Pedestrian	25
1.5	Load capacity / rated load	Q (t)	1.6	2.0	2.5
1.6	Load centre distance	c (mm)		600	
1.8	Load distance, centre of drive axle to fork	x (mm)	1.001	892	4 - 44
1.9 Voic	Wheelbase hts	y (mm)	1,261	1,327	1,541
2.1	Service weight	kg	445	535	720
2.1	Axle loading, laden front / rear	kg	715 / 1,330	855 / 1,680	1,040 / 2,200
.∠ .3	Axle loading, unladen front / rear		345 / 100	415 / 120	540 / 200
	els, Chassis	kg	3457100	4157120	5407200
.1	Tires			Polyurethane (PU)	
.1 .2	Tire size, front	øx w (mm)		ø 230 × 70	
.2 .3	Tire size, rear	øx w (mm)		ø 84×84	
.3 .4	Additional wheels (dimensions)	øx w (mm) øx w (mm)		ø 100×40	
.4 .5	Wheels, number front/rear (x=driven wheels)	ØX W (11111)		1x+2/4	
.6	Tread, front	b10 (mm)		510	
 	Tread, rear	b10 (mm)		367 / 512	
_	Dimensions	B11(1111)		507 / 512	
.4	Lift	h3 (mm)		120	
.9	Height of tiller in drive position min./ max.	h14 (mm)	800 / 1,335		
.5	Height, lowered	h13 (mm)		85	
19 19	Overall length	l1 (mm)			1,950
20	Length to face of forks	l2 (mm)	520	595	810
21	Overall width	b1 (mm)	520	729	010
22	Fork dimensions	s/e/l (mm)	60 / 173 / 1,150		
25	Width across forks	b5 (mm)		540 / 685	
23 32	Ground clearance, centre of wheelbase	m2 (mm)		25	
33	Aisle width for pallets $1,000 \times 1,200$ crossways	Ast (mm)	1,885	1,955	2,175
34	Also width for pallets $800 \times 1,200$ lengthways	Ast (mm)	1,935	2,005	2,175
35	Turning radius	Wa (mm)	1,440	1,490	1,750
_	prmance Data	via (min)	1,140	1,430	1,730
.1	Travel speed, laden / unladen	km/h	5.7 / 6.0	5.7 / 6.0	5.5/6.0
.' .2	Lift speed, laden / unladen	m/s	0.025 / 0.035	0.022 / 0.030	0.035 / 0.045
.3	Lowering speed, laden/ unladen	m/s	0.035 / 0.030	0.035 / 0.035	0.040 / 0.040
.8	Max. gradeability, laden/ unladen	%		8 / 15	
10	Service brake			Electromagnetic	
_	tor				
.1	Drive motor rating S2 60min	kW	1.3	1.3	1.7
2	Lift motor rating at \$3 10%	kW	0.8	0.8	2.2
2	Battery acc. to DIN 43531 / 35 / 36 A, B, C, no		2VBS	2PZS	3PZS
4	Battery voltage, nominal capacity K5	V / Ah	24 / 160	24 / 210	24 / 350
.5	Battery weight	kg	150	217 218	285
.6	Energy consumption acc. to VDI cycle	kWh/h	0.44	0.39	0.92
_	r Details	,			
.1	Type of drive control			AC speed control	
.4	Sound level at driver's ear acc. to EN 12053	dB(A)	67	69	65

20/25EPR-X

The model range of powered pallet truck includes machines with capacities of 2,000kg and 2,500kg.

INTRODUCTION

The truck designed to be used with high efficiency even during their multi-shift operation. The configuration of the trucks allows you to get more powerful and productive units thanks to its increased speed and different options of batteries, including Lithium solutions.



ADVANTAGES

- The new model range of short-tiller trucks has combined all the experience over past years.
 By using of the most advanced solutions and top level components, the new range is ready to provide the top level of performance to its users.
- During the design stage, several priorities and various details were considered and verified such as improvement of the service life and performance of our trucks, easy maintenance as well as confirmation of interchangeability of components not only within model range, but also with other ranges of Hyundai products.
- The experience of Hyundai products shows that the use of top brand components from well-know suppliers not only helps to improve reliability, but also gain trust from our customers and put the products to new level. That is why nearly allkey components used for the model range are coming from famous brands with rich experience in material handing industry.



Powerful AC-drive unit from the global industry leaders: the AC driving motor designed and produced by Schabmuller comes together with the top quality ZF gearbox and it is equipped with Intorq electromagnetic brake. The drive unit can provide the drive speed up to 8km/ h. The use of top level quality drive wheel from German manufacturers Rader Vogel or Wicke helps to ensure the long life time of pu tires.



The integrated design of operator's platform and protective arms as well as totally new internal structure allows to ensure the smallest body length and provide extremely low turning radius among competitors. Together with this, the suspension system for the platform helps to provide the high level of comfort to operators.



Rema tiller delivers high level of ergonomics as well as reliability of control system. In addition, the tiller ensures a long life-time thanks to the contactless rocker switches designed for lifting/lowering function.



The Curtis controller provides customers with reliable and flexible high performance control system solutions.



The model range can be equipped with the option of Electric Power Steering(EPS) which delivers precise and fast control for the position of steering wheel and has a high level of reliability as well as safety according to official standards.



1 2 ----

3

HYUNDA



The use of apron with 8mm thickness allows to ensure the robustness of chassis and its strength even in case of collision against objects. The strong battery cover made out of steel helps to provide a high level of strength for this part.



The option of PIN-code panel access, which works not only with PIN-code but also with access cards(RFID), can significantly simplify the procedure of access limitation for the procedure of access limitation for the fleet which may be used by more than one operator. The option of built-in charger may help to simplify charging processes for the customers using the trucks not so intensively(without multi-shift operation connected with necessity of battery replacement).





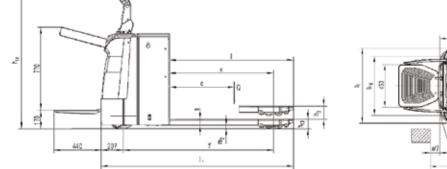
The option of side battery replacement allows customers to use the truck with multi-shift operation and not to waste time on complicated procedure of battery replacement through the top. With help of specially designed trolley, the batteries can be replaced fast and effortlessly.

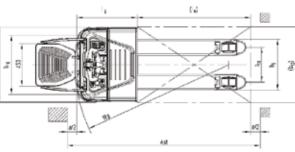


The trucks can be equipped with Aquamatic, a system for rapidly refilling distilled water in Lead-acid batteries. The 2-ton pallet truck can be optionally equipped with the battery under 3VBS standard, which helps to reduce the length of the original truck and make it more compact (the standard battery is 2PzS)



The model range can be equipped with Lithium batteries. The use of Lithium solution from Hyundai products will allow you to enjoy benefits of Lithium technology such as Fast charging, Opportunity charging, Maintenance free, Environmentalfriendly, Smart Diagnosis of battery status, Lower cost of Total Ownership with long service life.





Type sheet for industrial truck acc. to VDI 2198

Ident	ification	
1.2	Manufacturer`s type designation	
1.3	Drive	
1.4	Operator type	
1.5	Load capacity / rated load	Q (t)
1.6	Load centre distance	c (mm)
1.8	Load distance, centre of drive axle to fork	x (mm)
1.9	Wheelbase	y (mm)
Weig	hts	
2.1	Service weight	kg
2.2	Axle loading, laden front / rear	kg
2.3	Axle loading, unladen front / rear	kg
Whee	els, Chassis	
3.1	Tires	
3.2	Tire size, front	øx w (mm)
3.3	Tire size, rear	øx w (mm)
3.4	Additional wheels (dimensions)	øx w (mm)
3.5	Wheels, number front / rear (x=driven wheels)	
3.6	Tread, front	b10 (mm)
3.7	Tread, rear	b11 (mm)
	Dimensions	
4.4	Lift	h3 (mm)
4.9	Height of tiller in drive position min. / max.	h14 (mm)
4.15	Height, lowered	h13 (mm)
4.19	Overall length	l1 (mm)
4.20	Length to face of forks	l2 (mm)
4.21	Overall width	b1 (mm)
4.22	Fork dimensions	s/e/l (mm)
4.25	Width across forks	b5 (mm)
4.32	Ground clearance, centre of wheelbase	m2 (mm)
4.33 4.34	Aisle width for pallets 1,000 × 1,200 crossways	Ast (mm)
4.34	Aisle width for pallets 800 × 1,200 lengthways	Ast (mm) Wa (mm)
	Turning radius prmance Data	wa (min)
5.1	Travel speed, laden / unladen	km/h
5.2	Lift speed, laden / unladen	m/s
5.3	Lowering speed, laden / unladen	m/s
5.8	Max. gradeability, laden / unladen	%
5.10	Service brake	
E-Mo		
6.1	Drive motor rating S2 60min	kW
6.2	Lift motor rating at S3 10%	kW
6.3	Battery acc. to DIN 43531 / 35 / 36 A, B, C, no	
6.4	Battery voltage, nominal capacity K5	V / Ah
6.5	Battery weight	kg
6.6	Energy consumption acc. to VDI cycle	kWh/h
Othe	r Details	
8.1	Type of drive control	
8.4	Sound level at driver`s ear acc. to EN 12053	dB (A)

1) Load section lowered: +65mm 2)With side battery removal: +30mm 3)With unfolded platform: +440mm

20EPR-X	25EPR-X		
	Battery		
	strian / Stand		
2.0	2.5		
600	600		
892 ¹⁾	892 ¹⁾		
1,330 ¹⁾²⁾	1,4351)		
620	770		
1,110 / 1,510	1,370 / 1,900		
500 / 120	610 / 160		
Polyu	rethane (PU)		
ø	230×70		
Ø	984×84		
ø	100×40		
	1x+2/4		
	540		
3	367 / 512		
	120		
95	50 / 1,350		
	85		
1,790 ²⁾³⁾	1,895		
640 ²⁾³⁾	745 ³⁾		
	790		
55 /	/ 173 / 1,150		
5	40 / 685		
	30		
2,400 ²⁾³⁾	2,505 ³⁾		
2,290 ²⁾³⁾	2,395 ³⁾		
1,585 ²⁾³⁾	1,690 ³⁾		
7.5/8.0	6.0 / 7.0		
0.025 / 0.030	0.035 / 0.045		
0.030 / 0.025	0.045 / 0.050		
	8 / 15		
Elect	cromagnetic		
	1.4		
0.8	2.2		
N/A	N/A		
24 / 160-210	24 / 270-350		
155-200	235-285		
0.26	0.00		

AC speed control 69 Pallet Truck

Pallet Stackers



12ES-XB

- 1.2T Capacity AGM
- Perfect for light-duty applications
- Compact & light service weight
- High maneuverability
- Maintenance-free Lead-acid Battery
- Integrated on-board 12A charger
- Ideal for use on mezzanines

12ES-XN

- 1.2T Capacity Li-ion
- Perfect for light-duty applications
- Compact & light service weight
- High maneuverability
- Fast-charging Li-ion batteries
- Integrated on-board 25A charger
- Ideal for use on mezzanines
- Ultimate solution for light duty operations

Smart and Ergnomic Tillers



Vertical Driving in Confined Space



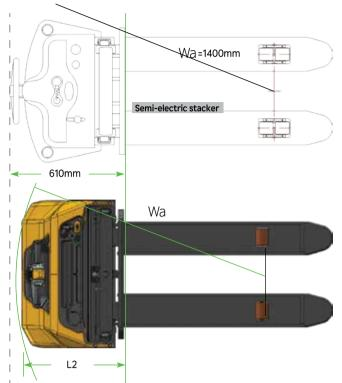
The function of driving with tiller in the vertical position helps with work in confined area without sacrificing of safety.

The tiller bar is supported by the air spring which helps to return the tiller to its vertical position without strike in the end point.

For increase of operation comfort and safety the trucks are equipped with speed reduction function in turns.



Smart Design with Compact Size and Perfect Observation



24

Gradeability Performance

Model	12ES-XB/XN
Max.grade ability laden	5%
Max.grade ability unladen	10%



Our engineers put a lot of efforts to achieve compactness of the trucks in comparison with traditionally used manual and semi-electric products without sacrificing of stability, robustness, safety and operation comfort.

Robustness



glass fiber material, having high strength.



Tiller is made out of PA6 30% of

The operator can always clearly see the forks which significantly increases safety of operation.

Battery CAN-bus Management **S**ystem

The BMS of battery controls charging and discharging parameters, working temperature, short circuits, has sleeping mode and is able to turn off the power in case of emergency. Communication with BMS and software adjustment is possible via CAN.



The electric system is using CAN communication protocol increasing reliability of the system.



12ES-XB 2x12Ah 85Ah (5Hr) AGM maintenance free batteries are used. 2x12 105Ah (5hr).





Capacity of 1,200kg with high residual value at maximum height (load center distance 600mm).

Real mast profiles are used for long life-time, no cheap bended solutions used. All directed to maintain performance of the truck during its life-cycle.



Wide mast provides perfect observation of forks, the field of view is clear and not interrupted by mast sections, cylinder or chains.

Welded forks are used to

ensure robustness.





12ES-XN 24V 60Ah Lithium LiFePO4 battery with BMS. Lithium battery has connection terminals with screws and located inside the steel ase

The 12ES-XN stacker is equipped with maintenance-free 24V/60Ah LiFePO4 type Li-ion battery with fast charging and ultra-high number of charging / discharging cycles during life time; opportunity charging feature basically does not limit your operation time. The integrated BMS provides the same features as the BMS for the batteries of pallet trucks(refer to pallet truck section). The on-board charger with 25A current can provide full charge for less than 2.5 hours with great efficiency.

The 12ES-XB stacker is equipped with 2x12V 85Ah VRLA-AGM maintenance free batteries. Optionally available 2x12V 105Ah batteries for longer operation. The stacker is equipped with 12A on-board charger. The charging time is 7-8 hours, opportunity charging is not available.

Maintenance Friendly

Convenient and fast access to any component of the truck, no elements are located in areas difficult to reach. No Special tools are required.



	Ready 24.50V	Min Volt OmV	Max Volt OmV
	0.00A	Avg Volt 0.0mV	Communication Normal
Realtime	;;		
Rated capacit	ty 60.0 Ah	Wh(Current)	0.0 Wh Reset
Discharge cyc	:le	Discharge cyc	cle
Times		Times	
Other –			
Other — Name		Value	Units
		Value 25.3	Units ୯
Name			
Name Cell Temp1		25.3	C
Name Cell Temp1 Cell Temp1	ρ	25.3 25.1	ງ ເ
Name Cell Temp1 Cell Temp1 SOC	p	25.3 25.1 45	ි ි 1/255
Name Cell Temp1 Cell Temp1 SOC Power Tem		25.3 25.1 45 27.1	で で 1/255 で
Name Cell Temp1 Cell Temp1 SOC Power Temp Envir Temp	rm	25.3 25.1 45 27.1 32.2	で で 1/255 で
Name Cell Temp1 Cell Temp1 SOC Power Temp Envir Temp Cell Volt Ala	rm Iarm	25.3 25.1 45 27.1 32.2 none	で で 1/255 で
Name Cell Temp1 Cell Temp1 SOC Power Temp Cell Volt Ala Total Volt A	rm larm rm	25.3 25.1 45 27.1 32.2 none none	で で 1/255 で

Volt

Name	Value	Units
Cell	3,507	mV
Total	24.5	V
Current	0.0	A
Run(Wh)	0	Wh

The software diagnostic tool for Lithium batteries can provide full information about battery's condition and its current status (the above values are for reference only).



For 12ES-XB the charger with current 12A is used The standard charging time is 7 hours.

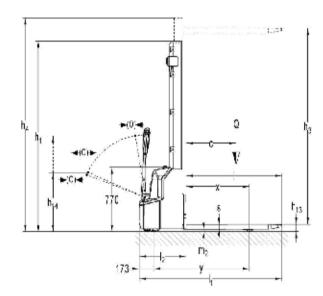


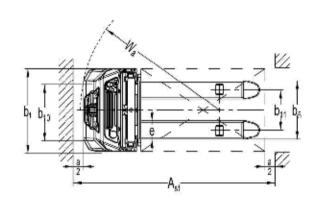
For 12ES-XN the charger with current 25A is used The standard charging time is 2.5hours. Opportunity charging is supported.



12ES-XB/12ES-XN Stacker- EU standard(Fork-over)

Mast table 12ES-XB/12ES-XN					
Designation	Lowered mast height h1 (mm)	Free lift height h2 (mm)	Lift height h3 (mm)	Extended mast height h4 (mm)	Lift+fork height h3+h13 (mm)
Single-stage mast	1,930	1,514	1,514	1,930	1,600
	2,330	1,914	1,914	2,330	2,000
	1,930	-	2,814	3,337	2,900
Two-stage mast	2,080	-	3,114	3,637	3,200
	2,280	-	3,514	4,037	3,600







Type sheet for industrial truck acc. to VDI 2198

ldenti	fication		
1.2	Manufacturer`s type designation		
1.3	Drive		
1.4	Operator type		
1.5	Load capacity / rated load	Q (t)	
1.6	Load centre distance	c (mm)	
1.8	Load distance, centre of drive axle to fork	x (mm)	
1.9	Wheelbase	y (mm)	
Weigh	its		
2.1	Service weight	kg	
2.2	Axle loading, laden front / rear	kg	5
2.3	Axle loading, unladen front / rear	kg	
Whee	ls, Chassis		
3.1	Tires		
3.2	Tire size, front	øx w (mm)	
3.3	Tire size, rear	øx w (mm)	
3.4	Additional wheels (dimensions)	øx w (mm)	
3.5	Wheels, number front / rear (x=driven wheels)		
3.6	Tread, front	b10 (mm)	
3.7	Tread, rear	b11 (mm)	
Basic	Dimemsions		
4.2	Lowered mast height	h1 (mm)	
4.3	Free Lift height	h2 (mm)	
4.4	Lift	h3 (mm)	
4.5	Extended mast height	h4 (mm)	
4.9	Height of tiller in drive position min. / max.	h14 (mm)	
4.15	Height, lowered	h13 (mm)	
4.19	Overall length	l1 (mm)	
4.20	Length to face of forks	l2 (mm)	
4.21	Overall width	b1 (mm)	
4.22	Fork dimensions	s/e/l (mm)	
4.25	Width across forks	b5 (mm)	
4.32	Ground clearance, centre of wheelbase	m2 (mm)	
4.33	Aisle width for pallets 1,000 × 1,200 crossways	Ast (mm)	
4.34	Aisle width for pallets $800 \times 1,200$ lengthways	Ast (mm)	
4.35	Turning radius	Wa (mm)	
Perfo	rmance Data		
5.1	Travel speed, laden / unladen	km/h	
5.2	Lift speed, laden / unladen	m/s	
5.3	Lowering speed, laden / unladen	m/s	
5.8	Max. gradeability, laden / unladen	%	
5.10	Service brake		
E-Mot	or		
6.1	Drive motor rating S2 60min	kW	
6.2	Lift motor rating at \$3 10%	kW	
6.3	Battery acc. to DIN 43531 / 35 / 36 A, B, C, no		
6.4	Battery voltage, nominal capacity K5	V / Ah	
6.5	Battery weight	kg	
6.6	Energy consumption acc. to VDI cycle	kWh/h	
	Details	Ki ny n	
8.1	Type of drive control		
8.4	Sound level at driver's ear acc. to EN 12053	dB(A)	
0.4		UD(A)	

1) 2x12V / 105Ah 2) 2x12V / 106Ah: 2 x 34kg

12ES-XB		12ES-XN
	3,600	
	Battery	
	Pedestrian	
	1.2	
	600	
	760	
	1,147	

620	585
580 / 1,240	560 / 1,225
450 / 170	440 / 145
Polyure	thane

Polyurethane	
ø 210×75	
ø 84×93	
ø 100×50	
1x + 1 / 2	
550	
400 / 515	

2,280
-
3,514
4,037
710 / 1,150
86
1,710
560
800
60 / 180 / 1,150
570 / 685
26
2,197
2,145
1,350

	4.5 / 4.7	
	0.10 / 0.14	
	0.13 / 0.126	
	5 / 10	
	Electromagnetic	
	0.65	
	2.2	
	N/A	
2×12/85 ¹⁾		24 / 60
2×27 ²⁾		17
	0.8	
	DC	
	<70	

15ES-XB/XN

Powered stackers

INTRODUCTION

15ES-XB/XN series is an economical long-tiller pallet stacker, with the rated load capacity of 1,500KG and lift height from 1,600 to 3,600mm, it meets customers' demands for increasing economic performance, handling efficiency and safety.

High maneuverable, economical and practical design, it can fully meets customers' demands. With compact design, its turning radius is smaller than conventional stackers, which is more suitable for small stacking warehouse operation.

¥ F	g		
Long-tiller Design	Capacity 1,500kg	Easy Maintenance	CUR Techno
			Best C
Powerful Battery	Robust Design	High Maneuverability	Perform


Highlights Presentation



Long-tiller design meets the requirements of ergonomics and safety

- Long-tiller design ensure the operators high efficiency and safe distance from stacker-body.
- Long-tiller stacker uses less operating force, compared with the short-tiller stacker.
- Height is adjustable according to operators operating habits and height preference.
- 4-wheel design with sideways long-tiller gives operators a better view to the pallet.
- The safety distance and good view makes stacking operation more efficiency and faster.







CURTIS



General Design



CAN-bus



Battery deep discharge protection device, voltage discharge indicator with low voltage automatic cutting and lifting function, for higher battery lifetime.

Proofed emergency switch and voltage discharge indicator, make it more durable and reliable. Indicator shows faults through CAN-bus, there is no need to remove the indicator housings.

All parts of the stacker are maintenance-convenient, no need for special tools. Built-in 8A charger. Maintenance-free Lead-acid battery, 48Vx60Ah. 48V 2.2kw powerful pump system & powerful drive.

Electric Stacke



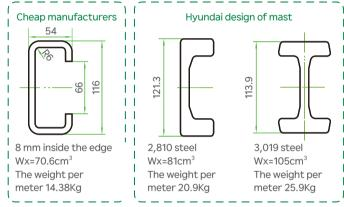
48V DC brushless motor, low energy cost, no carbon brush, no spark, smooth operation, high efficiency, low fault rate, low maintenance cost, low noise, long lifetime.



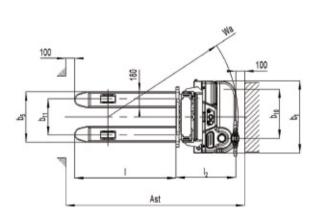
Convenient stability casters adjustment, no need for lifting the stacker.







Solid steel channel for better stability and longer lifetime. High stability, safety standards (GB/T10827.1: ISO1691.1), big load value at maximum lifting height.

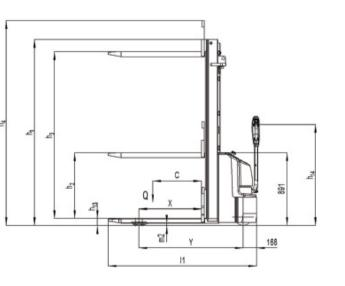


Mast table 15ES-XB/XN

Designation	Lowered mast height h1 (mm)	Free lift height h2 (mm)	Lift height h3 (mm)	Extended mast height h4 (mm)	Lift+fork height h3+h13 (mm)
One stage mast	1,978	1,510	1,515	1,985	1,600
	2,378	1,910	1,915	2,385	2,000
	1,930	78	2,815	3,305	2,900
Two-stage mast	2,080	78	3,115	3,605	3,200
	2,280	78	3,515	4,005	3,600

Type sheet for industrial truck acc. to VDI 2198

ent	ification			
.2	Manufacturer`s type designation		15ES-XB	15ES-XN
1.3	Drive		Batt	ery
1.4	Operator type		Pedes	strian
.5	Load capacity / rated load	Q (t)	1.	5
1.6	Load centre distance	C (mm)	60	0
1.8	Load distance, centre of drive axle to fork	x (mm)	77	0
1.9	Wheelbase	y (mm)	1,23	83
Veig	hts			
2.1	Service weight	kg	782	730
2.2	Axle loading, laden front / rear	kg	722 / 1,560	706 / 1,524
2.3	Axle loading, unladen front / rear	kg	544 / 238	507 / 223
he	els, Chassis			
3.1	Tires		Polyure	ethane
3.2	Tire size, front	øx w (mm)	ø 210	×70
3.3	Tire size, rear	øx w (mm)	ø 80	×70
3.4	Additional wheels (dimensions)	øx w (mm)	ø 100	×50
3.5	Wheels, number front/rear (x=driven wheels)		1x +	1/4
3.6	Tread, front	b10 (mm)	55	57
3.7	Tread, rear	b11 (mm)	410 /	525
asic	Dimensions			
4.2	Lowered mast height	h1(mm)	2,2	80
1.3	Free Lift height	h2(mm)	78	3
1.4	Lift	h3(mm)	3,6	15
4.5	Extended maximal height	h4(mm)	4,005	
4.9	Height of tiller in drive position min. / max.	h14 (mm)	710 / 1,245	
.15	Height, lowered	h13 (mm)	8!	5
1.19	Overall length	l1 (mm)	1,8	30
.20	Length to face of forks	l2 (mm)	68	31
.21	Overall width	b1 (mm)	82	20
.22	Fork dimensions	s/e/l (mm)	60 / 180) / 1,150
.25	Width across forks	b5 (mm)	570 /	685
.32	Ground clearance, centre of wheelbase	m2 (mm)	2!	
.33	Aisle width for pallets 1,000 × 1,200 crossways	Ast (mm)	2,3	
.34	Aisle width for pallets $800 \times 1,200$ lengthways	Ast (mm)	2,2	
.35	Turning radius	Wa (mm)	1,4	
_	prmance Data		·	
5.1	Travel speed, laden / unladen	km/h	4.4 /	4.7
5.2	Lift speed, laden / unladen	m/s	, 0.09 /	
5.3	Lowering speed, laden / unladen	m/s	, 0.13 /	
5.8	Max. gradeability, laden / unladen	%	5/	
5.10	Service brake		Electrom	
-Mo				
6.1	Drive motor rating S2 60min	kW	0.7	75
6.2	Lift motor rating at \$3 10%	kW	2.	
5.3	Battery acc. to DIN 43531 / 35 / 36 A, B, C, no		N/	
5.0 5.4	Battery voltage, nominal capacity K5	V / Ah	48 / 60	48 / 50
5.5	Battery weight	kg	4×20	4×28
5.6	Energy consumption acc. to VDI cycle	kWh/h	0.5	0.74
_	r Details			<u> </u>
3.1	Type of drive control		D	
3.1 3.4	Sound level at driver's ear acc. to EN 12053	dB(A)	<7	
5.4	Sound level at an ver sear acc. LU EN 12033	UD(A)	٤/	·



12/16/20ES-X

Electric pedestrian stacker with capacities of 1,200/1,600/2,000kg.

INTRODUCTION

The 12/16/20ES-X series is tailored towards pedestrian controlled stacking operations with capacities from 1,200kg up to 2,000kg.

With the mounted long tiller the operator can keep a safe and ergonomic distance while performing his work.

Due to the gentle full proportional lift system, stacking operations becomes safer and faster.

With high quality and state of the art top brand components and technology, the truck competes with other leading brands in the market.

- Safe, compact and ergonomic long tiller design.
- Precise lifting and lowering with fully proportional Hydraulic System.
- Powerful, maintenance free German AC power train.
- Core components from top quality brands.
- 4 Wheel structure for stability.







Electric proportional lifting and lowering

The electronically controlled proportional lifting system ensures accurate positioning and stacking operations at every lifting height. In specific with high masts the electronic controlled proportional lifting performs at its best.



CAN-bus technology

The CAN-bus technology is due to less wiring with more reliability. For maintenance the CAN-bus technology makse analyzed and adjustments easier so that the downtime is lower than for trucks without CAN-bus. Digital signals further makes parts longer lasting than analogue signals.





Long tiller design for ergonomics and safety

With the long tiller design the operator can always keep a safe distance from the truck while working ergonomically.

This design requires less operational forces than trucks with a short tiller. The tiller's operating height is naturally installed to be Curtis ergonomic, giving the operator friendly control positions. Stacking operations become quicker and more ergonomical due to safe distancing and a better view of the forks.

The 4 wheel design with the sideways mounted long tiller gives an exact and perfect view to the forks.

Top brand qualifed components

Using high quality core components :


- · Reliable multifunctional REMA tiller with ergonomic contactless rocker switches.
- · Top quality schabmueller AC drive motor.
- ·KORDEL gearbox.

.

- · HPI hydraulic power pack.
- · Curtis controller.
- · Intorque brake.
- · Wicke drive wheel.

The parts used reduces high service costs and comes with the performance and reliability which is required for demanding stacking operations.





Robust and reliable design

The robust chassis with strong 8mm thick apron protects the truck and the components against mechanical impacts from the environment.

In combination with the metal battery cover, the truck is well equipped to reduce maintenance work and damages to a minimum.

Dirty floor environments have less influence on the vertical AC motor design as the components and the brakes are out of reach to direct impacts.

IP 54 protected controller, safe against dust and water splashes.



German AC drive technology

The powerful maintenance free German Schabmueller AC Drive motor with German KORDEL gearbox, Intorqe brake and Wicke drive wheel all together gives the best performance, efficiency and reliability, this top brand combination reduces the overall operating

cost!

Whether smooth or sudden acceleration is required, the AC Drive always give the right and direct response.



Maintenance friendly

.

The trucks' design and the components used are tailored to make service and maintenance easy. All components are easy to reach after removing the main cover with only two screws. The drive wheel and the castor wheel are

easy to exchange without craning the truck.



For every application the right battery capacity

With the 12/20ES-X series every truck comes with the right battery.

• 12ES-X with 180 Ah 2VBS battery for light duty models, good maneuverability for restricted areas.

· 16ES-X with 270 Ah 3VBS battery.

• 20ES-X with 350 AH DIN 3PzS battery for long operations and multi- shifts.

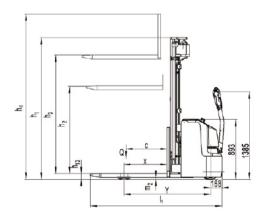


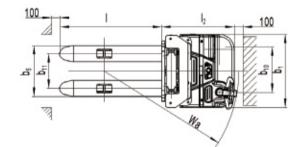
- , cionalo
- Various mast versions - Load backrest
- Sideway battery exchange
- for 16ES-X and 20ES-X



Mast table 12ES-X/16ES-X/20ES-X

Designation	Lowered mast height h1 (mm)	Free lift height h2 (mm)	Lift height h3 (mm)	Extended mast height h4 (mm)	Lift+fork height h3+h13(mm)
12ES-X					
	1,958	/	2,810	3,380	2,900
Two-stage mast	2,108	/	3,110	3,680	3,200
	2,308	/	3,510	4,080	3,600
	1,958	1,410	2,810	3,380	2,900
Two-stage mast FFL (Full-Free-Lift)	2,108	1,560	3,110	3,680	3,200
	2,308	1,760	3,510	4,080	3,600
Three stage mast FFL	2,008	1,420	4,210	4,780	4,300
(Full-Free-Lift)	2,108	1,520	4,510	5,080	4,600
16ES-X					
	1,958	/	2,810	3,380	2,900
Two stage mast	2,108	/	3,110	3,680	3,200
	2,308	/	3,510	4,080	3,600
	1,958	1,410	2,810	3,380	2,900
Two stage mast FFL (Full-Free-Lift)	2,108	1,560	3,110	3,680	3,200
(, , , , , , , , , , , , , , , , , , ,	2,308	1,760	3,510	4,080	3,600
	1,708	1,120	3,310	3,880	3,400
	1,908	1,320	3,910	4,480	4,000
Three stage mast FFL	2,008	1,420	4,210	4,780	4,300
(Full-Free-Lift)	2,108	1,520	4,510	5,080	4,600
	2,343	1,756	5,210	5,780	5,300
	2,408	1,820	5,410	5,980	5,500
20ES-X					
	2,078	/	2,810	3,500	2,900
Two stage mast	2,228	/	3,110	3,800	3,200
	2,428	/	3,510	4,200	3,600
	1,978	1,310	2,610	3,300	2,700
Two stage mast FFL	2,078	1,410	2,810	3,500	2,900
(Full-Free-Lift)	2,228	1,560	3,110	3,800	3,200
	2,428	1,760	3,510	4,200	3,600
	1,978	1,310	3,910	4,600	4,000
Three stage mast FFL (Full-Free-Lift)	2,128	1,420	4,210	4,900	4,300
	2,228	1,520	4,510	5,200	4,600





Тур	e sheet for industrial truck acc. I	to VDI <u>2198</u>			
dent	ification	_			
1.2	Manufacturer`s type designation		12ES-X	16ES-X	20ES-X
1.3	Drive			Battery	
1.4	Operator type			Pedestrian	
1.5	Load capacity / rated load	Q (t)	1.2	1.6	2.0
1.6	Load centre distance	c (mm)		600	
1.8	Load distance, centre of drive axle to fork	x (mm)	637	6	47
.9	Wheelbase	y (mm)	1,248	1,293	1,429
/eigl	nts		,		,
2.1	Service weight	kg	1,150	1,340	1579
.2	Axle load at full load, drive side / load side	kg	735 / 1,610	930 / 2,010	1,000 / 2,579
.3	Axle load at no load, drive side / load side	kg	720 / 430	850 / 490	900 / 679
/hee	ls, Chassis	-			
.1	Tires			Polyurethane (PU)	
.2	Tire size, front	øx w (mm)		ø 230×70	
.3	Tire size, rear	øx w (mm)		ø 84×70	
.4	Additional wheels (dimensions)	øx w (mm)		ø 150×54	
.5	Wheels, number front / rear (x=driven wheels)			1x +1/4	
.6	Tread, front	b10 (mm)		522	
.7	Tread, rear	b11 (mm)		390 / 505	
asic	Dimensions				
.2	Lowered mast height	h1 (mm)	2,108	2,108	2,228
.3	Free Lift height	h2 (mm)	1,520	1,520	1,520
4	Lift	h3 (mm)	4,530	4,530	4,530
.5	Extended maximal height	h4 (mm)	5,088	5,088	5,208
.9	Height of tiller in drive position min. / max.	h14 (mm)		850 / 1,385	
15	Height, lowered	h13 (mm)		90	
19	Overall length	l1 (mm)	1,929	1,964	2,100
20	Length to face of forks	l2 (mm)	779	814	950
21	Overall width	b1 (mm)		820	
22	Fork dimensions	s/e/l (mm)		60 / 180 / 1,150	
25	Width across forks	b5 (mm)		570 / 685	
32	Ground clearance, centre of wheelbase	m2 (mm)	28	28	23
33	Aisle width for pallets 1,000 × 1,200 crossways	Ast (mm)	2,336	2,406	2,536
34	Aisle width for pallets 800 × 1,200 lengthways	Ast (mm)	2,323	2,393	2,523
35	Turning radius	Wa (mm)	1,400	1,510	1,640
	rmance Data		- 		
.1	Travel speed, laden / unladen	km/h	6.0/6.0	5.7/6.0	5.4/6.0
2	Lift speed, laden / unladen	m/s		0.11 / 0.23	
.3	Lowering speed, laden / unladen	m/s		0.21/0.225	
.8	Max. gradeability, laden / unladen	%	6 / 12	6 / 12	6 / 10
10	Service brake			Electromagnetic	
Mot	.or				
.1	Drive motor rating S2 60min	kW	1.3	1.3	1.7
2	Lift motor rating at S3 10%	kW	3.2	3.2	3.2
3	Battery acc. to DIN 43531/ 35/ 36 A, B, C, no		2VBS	3VBS	3PZS
.4	Battery voltage, nominal capacity K5	V / Ah	24 / 180	24 / 270	24 / 350
.5	Battery weight	kg	175	230	288
.6	Energy consumption acc. to VDI cycle	kWh/h	0.95	1.59	1.70
the	Details				
.1	Type of drive control			AC-Speed control	
8.4	Sound level at driver's ear acc. to EN 12053	dB(A)		<70	

Electric Stacker

16/20ESR-X

Electric pallet stacker


Suspension system 5-wheel structural design More adaptable to complex ground

Equipped with driving wheel floating technology, 16/20ESR-X is more adoptable to complex ground and not easy to slip. The fixed balance wheel on both side enhances the stability and passability of the truck. Driving wheel with pressure adjustable structure, is more practical for different application scenarios and vehicle weiahts.

Driving wheel floating technology, combined with foldable platform floating structure, makes the truck higher effective in shock absorption and more comfortable in operation.



LiFePO4 battery



Core parts



German REMA handle with reliable and ergonomic control system. Additionally, the non-contact lifting and lowering rocker switch extends the life of the handle.

Optional electric power steering system adopted in short-tiller stackers can control the steering wheel quickly and accurately, meeting the standards with high reliability and safety.

Optional parts



Optional Pin Panel Access, ensuring to manually input password or to swipe to start by RFID cards.

Optional built-in charger, simplifying battery charging work.

Charger 24V/80Ah

All Li-ion batteries are equipped with on-board Battery Management System (BMS), which provides mandatory control of all important parameters of the battery during charging and operation. With this control, the safety of Li-ion battery during the whole life-cycle is guaranteed. The Li-ion batteries are certified according to international safety transportation (by sea and by air) and operation standards. The BMS communicates with control system of the truck via CAN, the support of the CAN protocols allows to monitor the condition of the battery and make its diagnosis with help of special software which is available for our partners.

N. Contraction



The Curtis controller provides customers with reliable and flexible high performance control system solutions.

The robust chassis with 8mm thick apron protects the truck and the components against battery cover ensures the battery well protected.



Optional French HPI hydraulic system for proportional lift helps to ensure accurate positioning of the fork during lifting and lowering. The acceleration and deceleration of the fork are smoother, so fragile items can be operated.





1000



High efficiency of the truck can be guaranteed under the condition of multi-shift operation free, environmental protection and intelligent display functions. Besides, the cost is very low from the perspective of long-term ownership and maintenance, and work efficiency is

X-X Series is the ideal choice for stacking operations





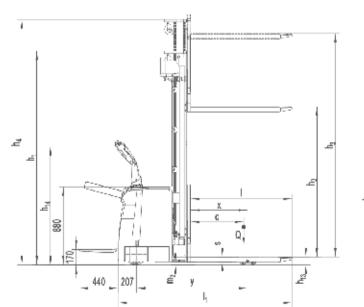
Integrated functional area, equipped with key switch, emergency switch, battery indicator and USB charging port.

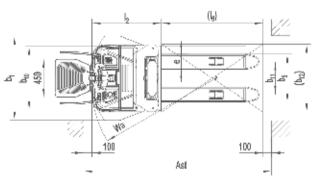




Optional side battery extraction, through a special trailer, high effective in battery replacement, and convenient for multi-shift operation.

Designation	Height, mast lowered h1 (mm)	Free lift h2 (mm)	Lift h3 (mm)	Height, mast extended h4 (mm)	Lift+fork height h3+h13 (mm)
16ESR-X					
	1,958	-	2,810	3,380	2,900
Two stage mast	2,108	-	3,110	3,680	3,200
	2,308	-	3,510	4,080	3,600
	1,958	1,410	2,810	3,380	2,900
Two stage mast FFL (Full-Free-Lift)	2,108	1,560	3,110	3,680	3,200
	2,308	1,760	3,510	4,080	3,600
	1,708	1,120	3,310	3,880	3,400
	1,908	1,320	3,910	4,480	4,000
Three stage mast FFL	2,008	1,420	4,210	4,780	4,300
(Full-Free-Lift)	2,108	1,520	4,510	5,080	4,600
	2,343	1,576	5,210	5,780	5,300
	2,410	1,820	5,410	5,980	5,500
20ESR-X					
	2,078	-	2,810	3,500	2,900
Two stage mast	2,228	-	3,110	3,800	3,200
	2,428	-	3,510	4,200	3,600
	1,978	1,310	2,610	3,300	2,700
Two stage mast FFL	2,078	1,410	2,810	3,500	2,900
(Full-Free-Lift)	2,228	1,560	3,110	3,800	3,200
	2,428	1,760	3,510	4,200	3,600
	1,978	1,310	3,910	4,600	4,000
Three stage mast FFL (Full-Free-Lift)	2,128	1,420	4,210	4,900	4,300
	2,228	1,520	4,510	5,200	4,600





Type sheet for industrial truck acc. to VDI 2198

Identi	fication		
1.2	Manufacturer`s type designation		
1.3	Drive		
1.4	Operator type		
1.5	Load capacity / rated load	Q (t)	
1.6	Load centre distance	c (mm)	
1.8	Load distance, centre of drive axle to fork	x (mm)	
1.9	Wheelbase	y (mm)	
Weigh	nts		
2.1	Service weight	kg	
2.2	Axle load at full load, drive side / load side	kg	1,
2.3	Axle load at no load, drive side / load side	kg	
Whee	ls, Chassis		
3.1	Tires		
3.2	Tire size, front	øx w (mm)	
3.3	Tire size, rear	øx w (mm)	
3.4	Additional wheels (dimensions)	øx w (mm)	
3.5	Wheels, number front / rear (x=driven wheels)		
3.6	Tread, front	b10 (mm)	
3.7	Tread, rear	b11 (mm)	
Basic	Dimemsions		
4.2	Lowered mast height	h1 (mm)	
4.3	Free Lift height	h2 (mm)	
4.4	Lift	h3 (mm)	
4.5	Extended maximal height	h4 (mm)	
4.9	Height of tiller in drive position min. / max.	h14 (mm)	
4.15	Height, lowered	h13 (mm)	
4.19	Overall length	l1 (mm)	
4.20	Length to face of forks	l2 (mm)	
4.21	Overall width	b1 (mm)	
4.22	Fork dimensions	s/e/l (mm)	
4.25	Width across forks	b5 (mm)	
4.32	Ground clearance, centre of wheelbase	m2 (mm)	
4.33	Aisle width for pallets 1,000X1,200 crossways	Ast (mm)	
4.34	Aisle width for pallets 800X1,200 lengthways	Ast (mm)	
4.35	Turning radius	Wa (mm)	
_	rmance Data		
5.1	Travel speed, laden / unladen	km/h	
5.2	Lift speed, laden / unladen	m/s	
5.3	Lowering speed, laden / unladen	m/s	
5.8	Max. gradeability, laden / unladen	%	
5.10	Service brake		
E-Mot			
6.1	Drive motor rating S2 60min	kW	
6.2	Lift motor rating at \$3 10%	kW	
6.3	Battery acc. to DIN 43531/35/36 A, B, C, no	IN V V	
6.4	Battery voltage, nominal capacity K5	V / Ah	
6.5	Battery weight	kg	
6.6	· · · · · · · · · · · · · · · · · · ·		
	Energy consumption acc. to VDI cycle	kWh/h	
	Details		
8.1	Type of drive control	dD(A)	
8.4	Sound level at driver's ear acc. to EN 12053	dB(A)	

1) With compact platform: +440mm

16ESR-X		20ESR-X					
	Battery						
	Pedestrian						
1.6		2.0					
	600						
647		650					
1,256		1,392					
1,365		1,630					
1,000 / 1,965		1,124 / 2,506					
943 / 422		1,067 / 563					
	Polyurethane (PU)						
	ø 230×70						
	ø 84×70						
	ø 124×60						
	1x+2/4						
	750						
	390 / 505						
2,410		2,228					
1,820		1,520					
5,430		4,530					
6,110		5,200					
	950 / 1,350						
	90						
1,968 ¹⁾		2,101 ¹⁾					
8181)		951 ¹⁾					
	990						
	60 / 180 / 1,150						
	570 / 685						
1)	28	1)					
2,3961)		2,5301)					
2,3821)		2,516 ¹⁾					
1,5001)		1,634 ¹⁾					
	70/80						
	7.0 / 8.0						
	0.125 / 0.23						
	0.26 / 0.225						
	6 / 12						
	Electromagnetic						
	1.4						
	3.0						
3VBS	5.0	3PZS					
24 / 270		24 / 350					
230		288					
1.34		1.70					
	AC-Speed control						
	<70						
	~~~						

# 30/50ET-X

### Stand-on tow tractor Rated capacity: 3,000kg/5,000kg

#### INTRODUCTION

42

30/50ET-X is a stand-on tow tractor equipped with German three-phase AC drive motor and Curtis controller which ensures strong power and smooth acceleration and deceleration. Electric Power Steering (EPS) and German REMA handle ensures high efficiency and provides excellent driving experience.

4-point structure with floating platform and rubber pad helps to minimize vibration. Automotive grade curved backrest can reduce worker's fatigue greatly. Side extraction allows for fast replacement of battery so as to fulfill the needs of multi shifts.

Other options available include extension bracket, warning light, blue spot light, electric coupling, big storage tray, double USB charging ports, storage tray etc. which helps to make your work easier and more efficient.



#### Display whole truck condition information via control instrument and multifunctional handle

The multi-functional control

instrument can display truck

ty,working time, travel speed

When something goes wrong,

instrument will turn to red from

green, and the fault code will be

Pin code switch can set multiply

start passwords, the ID card

is also supported to start the

the outer ring light of the

conditions, battery capaci-

and steering angle.

displayed.

truck.







Double USB charging port power

USB charging port

up more equipment.

#### **German REMA multifunctional** handle

Reliable and ergonomically designed Rema hadle, each button can be easily reached and controlled, which makes driving more comfortable.





resistance

#### **50ET-X**

- Drive unit: 2.6kW
- Wheels' number 1x+2/2(x=driven wheels)

#### **30ET-X**

- Rated capacity: 3t Rated pulling capacity: 800N Travel speed(laden/unladen): 6/9km/h Drive unit: 1.9kW Standard 24V375Ah Lead-acid battery Wheels' number1x+2(x=driven wheels)

#### Robust and durable structure, high power and efficient driving technology



The Curtis controller provides customers with reliable and flexible high performance control system solutions.



#### German AC drive technology

AC drive system performs perfectly thanks to the powerful Schabmueller maintenance free AC motor and KORDEL gearbox imported from Germany, regardless of smooth or fast acceleration.

German drive wheel tyre delievers much longer service life with high loading capacity and extraordinary abrasive

- Rated capacity: 5t
- Rated pulling capacity: 1,000N
- Travel speed(laden/unladen): 7/12 km/h
- Standard 24V465Ah Lead-acid battery

#### Safe and comfortable, large storage tray



The standard blue light is not only automatically activated when the truck is driving forward, but also turns simultaneously with the handle while steering, which will increase the safety of operation.



Warning light makes driving safer.



Steering light, brake light and parking light make driving safer.



Safety flanks and non-slip surface materials on both sides of the backrest ensure the operator not to be thrown off while the truck turns at high speed. This design greatly improves the safety of driving. Meanwhile, the handle above the backrest provides a grasping point for the operator while getting on/off the truck, provides superior comfort for the operator.

#### Other optional parts





such as: WMS display, barcode scanner, storage box, folder

The reinforced couplers can be set at three different heights so as to ensure the reliable connection to various trailers.

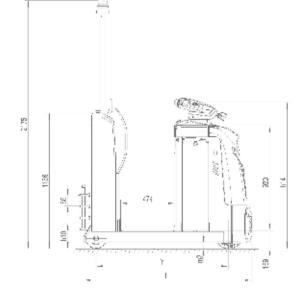
**30ET-X** 



#### Type sheet for industrial truck acc. to VDI 2198

Identi	fication		
1.2	Manufacturer`s type designation		
1.3	Drive		
1.4	Operator type		
1.5	Load Capacity / rated load	Q (t)	
1.8	Rated drawbar pul	F (N)	
1.9	Wheelbase	y (mm)	
Weigh	nts		
2.1	Service weight	kg	
2.3	Axle load at no load, drive side / load side	kg	
Whee	ls, Chassis		
3.1	Tires		
3.2	Tire size, front	øx w (mm)	
3.3	Tire size, rear	øx w (mm)	
3.4	Additional wheels (dimensions)	øx w (mm)	
3.5	Wheels, number front / rear (x=driven wheels)		
3.6	Tread, front	b10 (mm)	
3.7	Tread, rear	b11 (mm)	
Basic	Dimemsions		
4.9	Height of tiller in drive position min./ max.	h14 (mm)	
4.12	Coupling height (hook center above ground)	h10 (mm)	
4.19	Overall length	l1 (mm)	
4.21	Overall width	b1 (mm)	
4.32	Ground clearance, centre of wheelbase	m2 (mm)	
4.35	Turning radius	Wa (mm)	
Perfo	rmance Data		
5.1	Travel speed, laden / unladen	km/h	
5.5	Drawbar pull, laden /unladen	Ν	
5.6	Max. drawbar pull, laden / unladen	Ν	
5.10	Service brake		
E-Mot	cor		
6.1	Drive motor rating S2 60min	kW	
6.3	Battery acc. to DIN 43531 / 35 / 36 A, B, C, no		
6.4	Battery voltage, nominal capacity K5	V / Ah	
6.5	Battery weight	kg	
Other	Details		
8.1	Type of drive control		
8.4	Sound level at driver`s ear acc. to EN 12053	dB (A)	

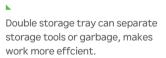
1) Install crash pads I1=1,469mm 2) Install crash pads Wa=1,359mm





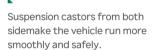


Large storage tray can be used for storing stretch flm, art knife, marker pen, or other tools.



#### Well-designed and easy to maintain







Sideways battery exchange compartment plus adjustable handling bracket makes battery replacement easier and quicker.

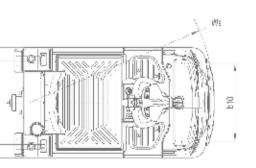


At the same time, it reduces the speed while driving forward/ backwards under coasting mode, making the traction safer and more efficient.

A variety of expansion brackets can be selected to meet the installation requirements of different expansion equipment,

board, etc.

30ET-X		50ET-X
	Battery	
	Stand-on	
3.0		5.0
800		1,000
	1,155	
950		1,020
550 / 400		610 / 410
	Solid rubber	
ø230×70		ø 250×80
	ø 180 × 76	
	ø 124×60	
1x / 2		1x+2/2
	580	
	614	
	1,280	
	230 / 330 / 430	
	1,429 ¹⁾	
	810	
	50	
	1,333 ²⁾	
6/9		7 / 12
800		1,000
2,000		3,000
	Electromagnetic	
1.9		2.6
	No	
24 / 375		24 / 465
292		352
	AC-Speed control	
	<70	



# **25EO-X**

### Low-level order picker

25EO-X is a low-level order picker that has strong power and better stability when increasing or decreasing speed thanks to the German AC drive and Curtis controller. Plus its electric steering system and German REMA multi-functional handle make it has high working efficiency and driving comfort.

4 point structure floating shock absorption platform and rubber pads minimize the vibration. The ergonomically curved backrest can efficiently avoid driver's fatigue; Sideways battery design allows quick and easy replacement in multi shifts working.

Fully upgraded features make picking easier and more efficient and it provides various optional configurations such as extension bracket, caution light, blue light, entry rollers, storage tray, double USB charging port. etc.





#### Display whole truck condition information via control instrument and multifunctional handle



German REMA multifunctional handle Reliable and ergonomically designed REMA handle' each button can be easily reached and controlled, which makes driving more comfortable.





USB charging port Double USB charging port power up more equipment.





The multifunctional control instrument can display truck conditions, battery capacity, working time, travel speed, and steering angle. When something goes wrong, the outer ring light of the instrument will turn to red from blue.

#### •

The standard pin code switch can set multiply start passwords, the ID card is also supported to start the truck.

#### Robust and durable structure, high power and efficient driving technology




German AC drive technology

AC drive system performs perfectly thanks to its high power maintenancefree Geman Schabmuller AC drive motor and KORDEL gearbox while smoothly increasing or decreasing speed.



High power and performance pump Make lift easier and efficient by using high

power and performance pump.



German drive wheel ring has a long service life, high load, and is not easy to wear.

•

#### Well-designed and easy to maintain



Sideways battery exchange compartment plus adjustable handling bracket makes battery replacement easier and quicker.



The upper adjustable balance wheel can realize the easy adjustment of the balance wheel.



German load wheel has a long service life but a lower cost.

The reinforced welded fork is more robust and durable. Adopting adjustable trolley design in lifting that makes height adjustment and maintenance easier and convenient.



The jog button on both sides of the truck allows the operator to operate truck forward / backward or lift the fork while walking beside. There is no need for the operator to get in and out of the truck frequently to operate it. That greatly improved the picking efficiency and operation safety by reducing the speedcontrolled by the jog button.



Easier to entry Australian pallet with entry rollers.

•



#### Safe and comfortable, easy storage



The standard blue light does not only automatically lit while the ruck forwarding but also follows the handle to turn while the truck turns. It greatly improves the safety of the operation.



Safety flanks and non-slip surface materials on both sides of the backrest ensure the operator not to be thrown off while the truck turns at high speed. This design greatly improves the safety of driving. Meanwhile, the handle above the backrest provides a grasping point for the operator when get up or down the truck, provides superior comfort for the operator.



•



A variety of extension supports are available to meet the installation requirements of different extension equipment, such as WMS display, barcode scanner, storage tray, file plywood, etc.

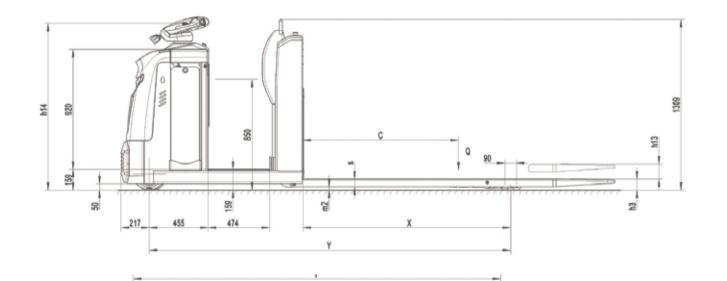


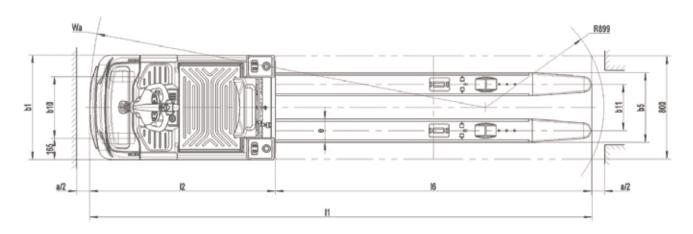


Large storage tray can be used for storing stretch film, art knife, marker pen, or other tools.

#### Other optional parts







#### Type sheet for industrial truck acc. to VDI 2198

1.2	fication Manufacturer`s type designation	
1.2	Drive	
1.3	Operator type	
1.5	Load capacity / rated load	Q(t)
1.5	Load centre distance	c (mm)
1.8	Load distance, centre of drive axle to fork	
1.8	Wheelbase	x (mm) y (mm)
Weigł		y (mm)
2.1	Service weight	kg
2.2	Axle loading, laden front / rear	kg
2.3	Axle loading, unladen front / rear	kg
	Is, Chassis	ing
3.1	Tires	
3.2	Tire size, front	øx w (mm)
3.3	Tire size, rear	øx w (mm)
3.4	Additional wheels (dimensions)	øx w (mm)
3.5	Wheels, number front / rear (x=driven wheels)	
3.6	Tread, front	b10 (mm)
3.7	Tread, rear	b11 (mm)
	Dimemsions	011(111)
4.4	Lift	h3 (mm)
4.9	Height of tiller in drive position min. / max.	h14 (mm)
4.15	Height, lowered	h13 (mm)
4.19	Overall length	1 (mm)
4.20	Length to face of forks	l2 (mm)
4.21	Overall width	b1 (mm)
4.22	Fork dimensions	s/e/l (mm)
4.25	Width across forks	b5 (mm)
4.32	Ground clearance, centre of wheelbase	m2 (mm)
4.34	Aisle width for pallets $800 \times 1,200$ lengthways	Ast (mm)
4.35	Turning radius	Wa (mm)
Perfo	rmance Data	
5.1	Travel speed, laden / unladen	km/h
5.2	Lift speed, laden / unladen	mm/s
5.3	Lowering speed, laden / unladen	mm/s
5.8	Max. gradeability, laden / unladen	%
5.10	Service brake	
E-Mot	or	
6.1	Drive motor rating S2 60min	kW
6.2	Lift motor rating at S3 10%	kW
6.3	Battery acc. to DIN 435 31 / 35 / 36 A, B, C, no	
6.4	Battery voltage, nominal capacity K5	V / Ah
6.5	Battery weight	kg
6.6	Energy consumption acc. to VDI cycle	kWh/h
Other	Details	
8.1	Type of drive control	
8.4	Sound level at driver`s ear acc. to EN 12053	dB(A)

1) After the fork descent x=1,600mm, y=2,788mm

2) Install crash pads I1=3,810mm, I2=1,409

3) Install crash pads Wa=3,005mm, Ast=4,010mm

4) According to the VDI diagonal algorithm Ast=original measurement +94mm

25EO-X
Battery
Order-pucker
2.5
1,200
1,535 ¹⁾
2,723 ¹⁾
968
1,290 / 2,530
980 / 340
3007 340
Polyurethane(PU)
ø 250 × 80
ø 82×82
ø 180 × 80
1+1x/4
480
360
115
1,280
85
3,770 ²⁾
1,370 ²⁾
810
60 / 180 / 2,400
540
25
3,970 ³⁾⁴⁾
2,965 ³⁾
_,
0./12
9 / 12
40 / 64
60 / 40
6 / 12
Eletromagnetic
2.6
2.2
No, 3PzS
24 / 465
352
0.7
AC-Speed control

<70

You can visit the HD Hyundai XiteSolution website by scanning the QR code





*Details may vary depending on sales market and body type. Photos, specifications, features and equipment shown in this publication are based upon the latest available information. Copyright © HD Hyundai XiteSolution Company. All Rights Reserved.

https://www.hd-xitesolution.com/